ISSN: 2322 - 0902 (P) ISSN: 2322 - 0910 (O)



Research Article

ETHNOMEDICINAL PLANTS USED BY TRIBES OF CHITTOOR DISTRICT OF ANDHRA PRADESH TO CURE MUSCULAR PAIN AND INFLAMMATION

Pratap Goli Penchala¹, Mohd Kashif Husain^{1*}, G. Sudarsanam², Mokhtar Alam³, Shahidul Khair³, Munawwar Hussain Kazmi¹

- *1Survey of Medicinal Plants Unit (SMPU), Central Research Institute of Unani Medicine (CRIUM) Hyderabad, Telangana, India.
- ²Department of Botany, Sri Venkateswara University, Tirupati, Andhra Pradesh, India.
- ³Central Council for Research in Unani Medicine (CCRUM), New Delhi, India.

ABSTRACT

An ethnobotanical survey was carried out to collect the first-hand information on medicinal plants used by the inhabited and traditionally rich tribal communities (Chenchus, Yanadis and Nakkalas) in Chittoor district of Andhra Pradesh (AP) for the treatment of muscular pain and inflammation. The information was gathered by an integrated approach of botanical collections, group discussions and questionnaire. The survey revealed thirty forty (34) ethno-medicinal plants belonging to twenty one (21) angiospermic families specifically used for the preparation of medicinal remedies. The tribal claims on the medicinal plants are listed with Latin name, family, local name, part used, method of preparation, dose and its use in pain and inflammation conditions. The habit of frequently used plant were recorded includes tree species (44 %) followed by herbs (35 %) climbers (12 %), under shrubs (6 %) and shrub (3%). Most frequently utilized plant parts were leaves, followed by root, latex, whole plant, bark, fruits, rhizome and seeds. In this particular study the most dominant family was found to be Euphorbiaceae. The result clearly indicates that people living around Chittoor forest area hold valuable traditional knowledge of the use of medicinal plants for their primary health care need related to muscular injury and inflammation. These plant resources are important component in their local livelihood and to control overexploitation of these resources sustainable management approach and proper conservation strategy for the area is also highly recommended by bringing the involvement of local communities and forest department. More in-depth investigations on these claims through phytochemical and pharmacological parameters are required to explore their activities to deal with the conditions of pain and inflammation.

KEYWORDS: Traditional Knowledge, Chittoor, Muscular injury, Pain, Inflammation, Tribes.

INTRODUCTION

India is a treasure of traditionally wellpracticed knowledge of medicinal plants since time immemorial. The majority of the country population still depends upon local knowledge systems to meet their day-to-day health needs. The folk knowledge system of medicine is of great significance as the 65 percent of the total population has access to only local medicinal plant [1], and nearly seventy (70) percent of the population lives in the villages, wherein they are struggling to access and afford the modern allopathic medicines [2]. Folk knowledge of using the medicinal plants ranks at the top in terms of the total number of users, the number of medicinal plants used and number of practitioners, but at some places the information on ethno-medicines has not been documented properly.

The major populations of the tribal and rural people, who are residing in completely remote areas are dependent on forest products for their daily needs and are prone to many health and accidental hazards during their traverse long journey in the forest. They often face painful swelling and injuries. Pain is an unpleasant sensation that can limit a person's capabilities and abilities to follow a daily routine. It often acts as an early warning signal to alert us that something is not right with the body. Pain can range from mild, localized discomfort to agony. Body pain is a common occurrence and can sometimes affect our everyday routines. It can be acute and short-lived, or become a chronic long-term problem. Some of the most common causes of injury at work are trips, slips and falls, manual handling and lifting accidents. The most frequent types of injury at work are sprains and strains, back, head and neck injuries and repetitive strain injuries. Inflammation is-very generally speaking - the body's immune system's response to stimulus. There is a loss of function, for example, when the inflamed limb can no longer be moved properly. There are five signs, or symptoms, that may indicate an acute inflammation: redness, heat, swelling, pain and finding it hard to move the affected area of our body normally. Some inflammation may be minor, affecting only a small area and will heal on its own, but it can also be widespread. painful and require immediate treatment. [3]

In the light of the above, a compilation of ethnobotanical studies carried out in the Chittoor district of Andhra Pradesh (AP), with a special focus on the knowledge of tribes on native species of medicinal plants that are potentially useful for the treatment of painful conditions and inflammation due to injury.

MATERIALS AND METHODS Study Area

Chittoor is a part of Rayalaseema region of Andhra Pradesh. The district occupies an area of 15,359 square kilometers (5,930 sq m). Chittoor district lies extreme south of the Andhra Pradesh state approximately between 12°37′-14°8′ north latitudes and 78°3′-79°55′ east longitudes. Thirty (30) percent of the total land area is covered by forests in the district. The soils in the district constitute red loamy 57%, red sandy 34% and the remaining 9% is covered by black clay black loamy, black sandy and red clay.

The important rivers in the district are Ponnai and Swarnamukhi rivers which originate in eastern ghats. The summer temperature touches 46° C in the eastern parts whereas in the western parts it ranges around 36° to 38° C. Similarly the winter temperatures of the western parts are relatively low ranging around 12° C to 14° C and in eastern parts it is 16° C to 18° C. Chittoor district receives an annual rainfall of 918.1 mm [4].

Ethnobotanmical Survey

Ethnobotanical survey was conducted in 2012 in fourteen villages namely; Bangarupalemu, Gudimallam, Karveti Nagar, Kuppam, Madanapalle, Mamandur forest, Nagari, Nimmanapalli, Pakala, Palamaner, Pileru, Puttur, Rangampeta and Talkona of Chittoor district were selected for the study (Figs. 1-3). Beside the rural people, the study area was the inhabitants of different tribal groups like Chenchus, Yanadis and Nakkalas. The claims were obtained through interview based on questionnaires and conversations in the local Telugu language (Fig 6A,

6B) with nearly 120 informants between the age groups of 40-70 years.

The questionnaire allowed responses on the local names of the plant, useful plant parts, method of preparation (i.e. paste, powder and juice), mode of the administration, dosage, form of usage (either fresh or dried) and whether the plants used either singly or in combination of other plants, minerals and salts. All the plants were taxonomically identified with the help of flora; "The Flora of Presidency of Madras" by Gamble^[5] and other related work ^[6-16]. The process of collection of voucher specimens, preservation, herbaria and technique for the collection of ethno medicinal information was followed as per Jain and Rao. ^[17]

RESULTS AND DISCUSSION

The potentiality of ethno-botanical knowledge acts as an essential resource for developing new kinds of pharmaceuticals and other medicinally important products. The knowledge is not only useful for the conservation of age-old traditional culture practices as well as biodiversity, but also play a major role in development of new drugs [16]. The present study brought the traditional knowledge to public domain and discussed in detail the age old therapeutic methods employed by the tribal people used for the treatment of muscular injury and associated pain. Developing novel, effective and safe anti-inflammatory agents has remained a major thrust area in the main stream of system 'finding alternatives to Non Steroidal Antiinflammatory drugs (NSAID's) for the treatment [18]. The study revealed thirty four (34) folk-medicinal claims on the treatment of pain related to muscular injury and inflammation, comprising thirty four (34) plant species belonging to thirty (30) angiospermic genera of twenty one (21) families (Table 1). The habit of frequently used plant were recorded on tree species (44 %) followed by herbs (35 %) climbers (12 %), under shrubs (6 %) and (3%) shrub (Fig.4). The collected data showed maximum number of the plants from the family Euphorbiaceae followed by Apocynaceae, Loganiaceae. Anacardiaceae, Caesalpiniaceae, Convolvulaceae and so on (Fig.5). While frequently used plant parts were leaves followed by root, latex, whole plant, bark, fruits, rhizome and seeds. (Fig.7)

Majority of the recipes were prepared from the tree species with maximum utilization is of leaves (Fig.7). The findings corroborated with an earlier report by Baruah et al.^[19]. Although, the data obtained during the study has also been compared and correlated with recent and past available literature^[16-29]. It has been found that most of the new folk-medicinal claims are duly reported in the

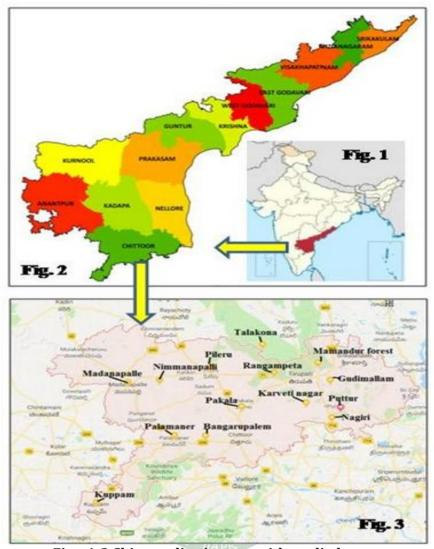
present study either remained undocumented or their mode of administration, combination of

ingredients and parts used are hitherto different from earlier work.

Table 1: Enumeration Folk Medicinal Species

S.No.	Botanical Name /Habit /Family/	Part(s)	Tribal Claim
	Local Name	Used	
1.	Alpinia galanga (L.) Willd./ Herb/ Zingiberaceae / Dumparashtramu	Rhizome	Rhizome is made into a paste and mixed with a little amount of CaCO ₃ . External Application of the paste on the affected area gives immediate relief from the painful swellings due to injury.
2.	Alseodaphne semecarpifolia Nees/ Tree/ Lauraceae / Naramamidi	Bark (Fig. 6A)	The bark is grounded into the paste and the affected area wrapped with a cotton cloth (bandage).
3.	Alstonia scholaris (L.) R.Br./ Tree/ Apocynaceae/ Eduaakulaponna (Fig 9A-B)	Latex (milky sap)	The tree bark is peeled off and latex exudes (milky sap) applied externally.
4.	Argyreia nervosa (Burm. f.) Bojer/ Climber/Convolvulaceae / Smudrapala	Leaves and root	The roots are grounded into a paste, mixed with little amount of turmeric powder and applied externally. The affected area tied with one leaf of <i>A. nervosa</i> with the help of a cotton bandage.
5.	Calotropis gigantea (L.) R.Br./ Shrub/Asclepiadaceae / Tellajilledu	Latex and leaves	Latex produced by peeling the epidermal layers of the stem applied externally along with one leaf of <i>C. gigantea</i> followed by bandage with cotton cloth is found to be effective in pain.
6.	Cardiospermum canescens Wall./ Climber/ Sapindaceae/ Peddabusada	Root	External application of the paste made up of pounded root mixed with CaCO3 is effective in curing pain and inflammation.
7.	Cardiospermum halicacabum L./ Climber/Sapindaceae/ Chinnabusada	Whole plant	External application of the paste made from the whole plant is effective.
8.	Carica papaya L./Tree/ Caricaceae / Boppaya	Leaf	External application of the paste made from a pinch of CaCO ₃ , Camphor and water is applied, followed by wrapping bandage with few <i>C. papaya</i> leaves is effective in curing painful muscular injury.
9.	Cassia occidentalis L./ Under shrub/ Caesalpiniaceae / Kasinda	Leaf	Leaf juice is applied externally to the affected area.
10.	Commiphora caudata (Wight & Arn.) Engl./ Tree/ Burseraceae / Kondamamidi	Bark (Fig. 8A)	Bark is grounded into a paste and applied externally for pain.
11.	Croton bonplandianum Baill./ Herb/ Euphorbiaceae/ Galivanamokka	Whole plant	Whole plant is grounded into a paste and applied externally.
12.	Curcuma amada Roxb./ Herb/ Zingiberaceae / Mamidipasupu	Rhizome	External application of the paste made up from the rhizome along with a little amount of CaCO3 give immediate relief from painful swellings.
13.	Cyperus rotundus L. Herb/ Cyperaceae/ Tunga	Tuberous root (Fig.8B)	Tuberous roots are grounded into paste and applied externally on affected area.
14.	Datura metel L./ Under shrub/ Solanaceae/ Nallaummetta	Leaf (Fig. 10A)	Leaf juice is applied externally to the affected area.
15.	Delonix elata (L.) Gamble/ Tree/ Caesalpiniaceae / Chinnakesaramu	Leaf	Leaf juice is applied externally to the affected area.
16.	Entada pursaetha DC. / Woody Liana or Climber/ Mimosaceae /	Seed	The seed is rubbed on the stone by using lime water to get a paste, which is applied externally

	Gilateega		to the injury area.
17.	Euphorbia antiquorum L./ Tree/	Latex	The stem latex is applied externally on the
	Euphorbiaceae / Bommajamudu		affected area.
18.	Euphorbia tirucalli L./ Tree/	Latex	The stem latex is mixed with camphor powder
	Euphorbiaceae/ Pullajamudu		and applied externally to the affected area.
19.	Ficus racemosa L./ Tree/ Moraceae/	Bark and	The bark is peeled off to produce latex and is
	Atti	Latex	mixed with turmeric powder to apply
		(Fig.8C)	externally for the inflammation.
20.	Ipomoea aquatica Forssk.	Whole	At the time of uncontrolled swellings, curry is
	Procumbent Aquatic Herb/	plant	made from the whole plant by using the sesame
	Convolvulaceae / Tutiaaku	(Fig.10B)	oil and consumed for three consecutive days to control inflammation.
21.	Lepidium didymum L./ Herb/	Whole	The whole plant is squeezed to produce juice
21.	Brassicaceae/ Verrikotimeera	plant	and applied externally onto the painful area.
22.	Mimosa pudica L./ Herb/	Root	External application of oil made from by mixing
22.	Mimosaceae/ Attipatti	Root	the grounded roots (5 Kg) sesame oil (10 liters)
	Timosuccus, Timpuot		and goat milk (3 lt), followed by boiling the
			whole mixture until it becomes black. The
			squeezed oil from the mixture is applied.
23.	Moringa oleifera Lam./ Tree/	Root	Root is grounded into the paste and applied
	Moringaceae / Munaga		externally.
24.	Plectranthus amboinicus (Lour.)	Leaf	Few heat exposed leaves (3-4) wrapped with a
	Spreng./ Herb/ Lamiaceae /		cotton cloth on the affected area.
0.5	Vaamuaaku	Ayurved	
25.	Plumbago zeylanica L./ Herb/	Leaf and	1
	Plumbaginaceae/ Chitramulamu	root	grounded roots and leaves is used to treat the
26.	Ricinus communis L./ Tree/	Leaf	initial painful swelling. External application of the leaf paste bandaged
20.	Euphorbiaceae / Aamudamu	Lear	with cotton cloth
27.	Semecarpus anacardium L.f./ Tree/	Fruit	Fruits are grounded into paste and mixed with
	Anacardiaceae/ Nallajeedi	(9)	lime water to apply externally on the affected
		JAPR	area.
28.	Sida acuta Burm.f./ Herb/	Leaf	External application of the grounded leaf paste
	Malvaceae/ Chittimuttemu		for the pain and swelling
29.	Sida cordifolia L. / Herb/	Root	Roots are grounded into the paste and then
	Malvaceae/ Chirubenda		boiled in sesame oil till it turned black,
			followed by squeezing with cloth. The final
			liquid applied on the affected area to treat
30.	Sida retusa (L.) Mast. / Herb/	Root	muscular injury. Roots are grounded into paste by mixing
30.	Malvaceae/ Chittimutti	NUUL	camphor powder, applied externally to treat
	marvaccae, difficultutti		the swelling.
31.	Spondias pinnata (L. f.) Kurz/ Tree/	Fruits	Fruits are grounded into paste and applied
	Anacardiaceae/ Adavimamidi		externally.
32.	Strychnos nux-vomica L./ Tree/	Root	Powdered root is made into a paste by adding
	Loganiaceae/ Mushti		lime water and turmeric powder and is used to
			treat painful inflammation.
33.	Vitex negundo L. var. purpurascens	Leaves	Leaves are grounded into a paste and applied
	Sivarajan & Moldenke / Tree /		externally on the swelling area.
	Verbenaceae/ Vavili		
34.	Wrightia arborea (Dennst.) Mabb. /	Latex and	A paste of stem latex mixed with grounded leaf
	Tree/ Apocynaceae/ Potlapala	leaf	applied externally on the swelling area with the
			help of cotton bandage to remove inflammation
			and pain.



Figs. 1-3 Chittoor district map with studied areas

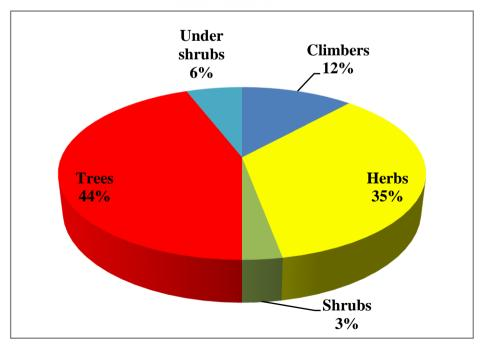


Fig. 4 Habit (%) of the Folk-medicines under studied area

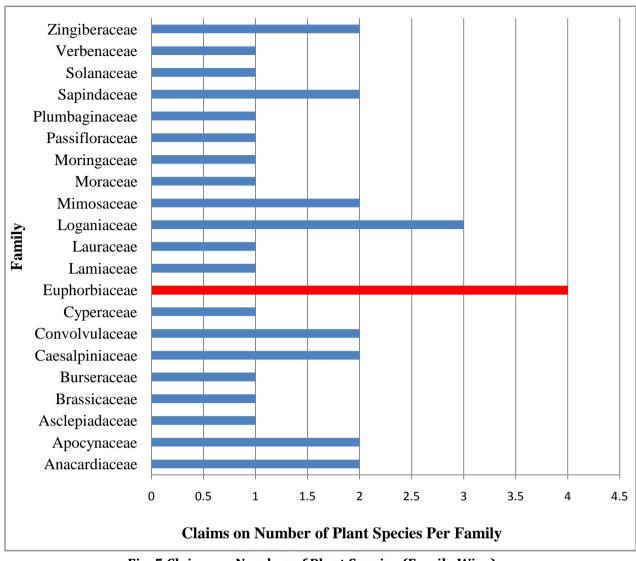


Fig. 5 Claims on Number of Plant Species (Family Wise)



Fig. 6A. Collection of Bark from the tree of *Alseodaphne semecarpifolia* 6B. Interaction with Chenchu Tribe

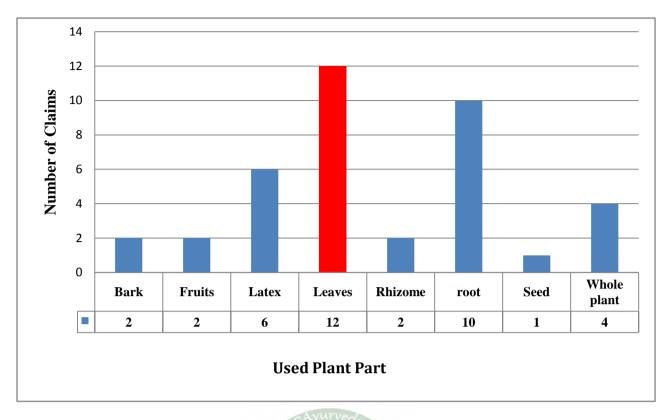


Fig. 7 Folk-medicinal Claims and Use (Frequency) of Plant or Part



Fig. 8A. Commiphora caudata, 8B. Tuberous roots of Cyperus rotundus, 8C. Ficus racemosa bark with latex



Fig. 9 Alstonia scholaris A. Bark; B. Flower



Fig. 10A. Datura metel

10B. Ipomoea aquatica

CONCLUSION

The findings of the study envisage that the tribal communities and rural people living in remote forest areas of Chittoor district are still depend upon the medicinal plants for their primary healthcare. The traditional knowledge on ethno-medicinal plants present in the area has great potentiality to cure different types of muscular pain and inflammations. Further validation of these claims by the advanced pharmacological and clinical studies may give some leads in the management of swellings and muscular injury in more natural way.

ACKNOWLEDGEMENTS

MK Husain is thankful to Central Council for Research in Unani Medicine (CCRUM), Ministry of AYUSH, Government of India for the Young Scientist Award. The authors are thankful to the Director-General, CCRUM, New Delhi for all necessary supports.

REFERENCES

- 1. World Health Organization, Traditional Medicines Strategy 2002–2005 Geneva: WHO; 2002.
- 2. Kala CP, Revitalizing Traditional Herbal Therapy by Exploring Medicinal Plants: A Case Study of

- Uttaranchal State in India. Proceedings of the International Conference on Indigenous knowledge: Transforming the Academy: 27–28 May 2004, 2004:15-22.
- 3. PubMed Health, Informed health online (internet) 2015[cited 2018 Mar 30]. Available from: https://www.ncbi.nlm.nih.gov/pubmedhealth/PMH007248 2/
- 4. Srivastava Dayawanti, Charan Nitima Shiv, Manjula S. Anuradh R.. (ed.) "States and Union Territories: Andhra Pradesh: Government". India 2010: A Reference Annual (54th ed.). New Delhi, India: Additional Director General, Publications Division, Ministry of Information and Broadcasting (India), Government of India. (2010). p. 1111–1112.
- 5. Gamble J.S, Flora of the Presidency of Madras, (Reprinted Ed.) Vol I-III, Allard and Co., London, Botanical Survey of India, Calcutta, 1936.
- 6. Anonymous 1976. The wealth of India (Raw materials) Vol. 1-IX. CSIR, New Delhi.
- 7. Balaji Rao, N.S., Rajasekhar, D., Raju K.V.N and Rajau D.C., Ethnomedicinal therapy among the chenchus of Nellamallai hills forest of Andhra Pradesh. Bioscience Research Bulletin 1995; 11 (2): 81-85.

- 8. Chetty, K.M. and Rao, K.N, Ethnobotany of Sarakallu and adjacent areas of Chittoor district. A.P. Vegtos 1989; 2(1): 51-58.
- 9. Gupta, V.C, Ahmad M., Singh, V.K., Aminuddin, Rasheed N.M.A. and Khanum A.. Ethnobotanical studies of Nalgonda district of Andhra Pradesh. Hippocratic Journal of Unani Medicine, 2010a; 5(4): 95-105.
- 10. Gupta, V.C, Mirza M.A., Singh, V.K., Aminuddin and Siddiqui M.A, Ethnomedicine in Sirsailam forest of Kurnool district; Andhra Pradesh Hippocratic Journal of Unani Medicine 2007; 2(1): 7-13.
- 11. Gupta, V.C, Singh, V.K. Aminuddin, Shareef MA., Alam MD. and Khanum A. Ethnobotanical survey of Anantatpur forest division and Nallamalla forest range of A.P. Hippocratic Journal of Unani Medicine 2010b; 5(2); 150-154.
- 12. Hemadri, K. Sarma R. R.C and Rao, S.S., Medicinal plant wealth of A.P Part 1 Ancient Sci. Life 1987; 6 (3); 167-187.
- 13. Hemadri, K. Rajeshwara Sarma, C.R. and Rao, S.S.,. Medicinal plant wealth of Andhra Pradesh Part II Ancient Sci. Life 1988; 7(1); 55-64.
- 14. Hemadri, K.,. Contributions to the medicinal flora of Srikakulam district, Andhra Pradesh. Indian medicine, 1991; 3(1) 17-34.
- 15. Husain, M.K., Penchala Pratap G., Aminuddin, Kazmi M. H., Ethnopharmacological uses of medicinal plants in Jannaram forest division of Telangana, India. Hippocratic Journal Unani Medicine 2015; 10 (4): 122-133.
- 16. Husain M K, Penchala Pratap G, Aminuddin Kazmi M H and Rais-ur-Rahman. Folk-claims on Medicinal Plants in Kammarpally Forest Range of Nizamabad Forest Division of Telangana State. Hippocratic Journal of Unani Medicine 2016; 11(4)113-129.
- 17. Jain, S.K., Rao, R.R, A Handbook of Field and Herbarium Methods. Today & Tomorrow's Printers and Publishers, New Delhi, 1977.
- 18. Shaikh R, Pund MM, Gachee RN, Evaluation of antiinflammatory medicinal plants used in Indian traditional medication system *in vitro* as well as *in vivo* Journal of Traditional and Complementary Medicine 2016; 6:355-361.

- 19. Baruah S, Borthakur SK, Gogoi P, Ahmed M, Ethnomedicinal plants used by *Adi-Mihyu* tribe of Arunachal Pradesh, eastern Himalaya, Indian Journal of Natural Products and Resources, 2013; 4(3): 278-282.
- 20. Hussain, A., Virmani, O.P., Popli, Mishra, S.P., Gupta, L. N., Srivastava, M.M., Abraham, Z. and Singh, A.K., *Dictionary of Indian Medicinal Plants*. CIMAP, Lucknow, 1992.
- 21. Jain., S.K., Dictionary of Indian Folk Medicine and Ethno botany, Deep Publications, New Delhi, 1991.
- 22. Madhu, V. and Swamy, T.N., Ethnomedicine Against Jaundice Used by Gond Tribes of Adilabad District, Andhra Pradesh, India Ethnobotanical Leaflets 2010;14: 687-93.
- 23. Murthy, E.N.,. Ethno Medicinal Plants Used by Gonds of Adilabad District, Andhra Pradesh,India. International Journal of Pharmacy & Life Sciences 2012;. 3(10): 2034-2043.
- 24. Nagaraju, N. and Rao, K.N.,. A Survey of Plant Crude drugs of Rayalaseema, Andhra Pradesh; Journal of Ethno Pharmacognosy 1990; 29 (2) 137-158.
- 25. Penchala Pratap G., Khanum A., Aminuddin Sudarsanam G., Husain M.K.. Ethnopharma-cological studies among the tribal communities of Udyagiri forest division of Nellore district, Andhra Pradesh. Hippocratic Journal of Unani Medicine 2014; 9(4); 95-107.
- 26. Penchala Pratap, G, Prasad, G.P., Sudarsanam, G., Ethno-medical studies in Kailasagirikona forest range of Chittoor district, A.P. Ancient Science of Life, 2009: 29(2): 40-45.
- 27. Penchala Pratap, G, Prasad, G.P., Sudarsanam, G., Ethno medical studies in Talakona forest range of Chittoor district, A.P. Ancient Science of Life, 2009; 28 (3):42-49.
- 28. Rama Krishna, N., Varma and Saidulu, Ch.,. Ethnobotanical Studies of Adilabad District, Andhra Pradesh, *Indian Journal of Pharmacognosy and Phytochemistry* 2014: 3 (1): 18-36
- 29. Vedavathy, S.,. Status of plant genetic resources and ethnobotanical information in Chittoor district, AP MFP News 1998; 8 (2): 13.

Cite this article as:

Penchala Goli Pratap, Mohd Kashif Husain, G. Sudarsanam, Mokhtar Alam, Shahidul Khair, Munawwar Hussain Kazmi. Ethnomedicinal Plants Used by Tribes of Chittoor District of Andhra Pradesh to Cure Muscular Pain and Inflammation. International Journal of Ayurveda and Pharma Research. 2018;6(3):8-16.

Conflict of interest: None Declared

*Address for correspondence Mohd Kashif Husain

Research Officer (Scientist)-Botany Survey of Medicinal Plants Unit (SMPU), Central Research Institute of Unani Medicine (CRIUM) Hyderabad, Telangana.

Email: kashifptc@gmail.com

Disclaimer: IJAPR is solely owned by Mahadev Publications - dedicated to publish quality research, while every effort has been taken to verify the accuracy of the content published in our Journal. IJAPR cannot accept any responsibility or liability for the articles content which are published. The views expressed in articles by our contributing authors are not necessarily those of IJAPR editor or editorial board members.